IWB600-WB



FEATURES


- Compatible with 87"
 SMART Board SB685 and 94" SMART Board SB690
- Hook-on design allows for single person installation
- Vertical and horizontal SMART Board adjustment
- Mounts over the existing marker board/chalkboard

SMART Board SB685 and SB690 mount

For attachment over a marker board/chalkboard

The IWB600-WB wall mount for SMART Boards models SB685 and SB690 is the cost-effective solution for effortlessly adding interactive SMART Boards to classrooms or boardrooms. Designed to fit directly over the existing chalkboard, these SMART Board mounts are easy to install and simple to adjust.













Safety Lock





Model Numbers

WARRANTY: Limited 5-year

IWB600-WB:

SMART Board SB685 and SB690 mount for attaching over a marker board/chalkboard

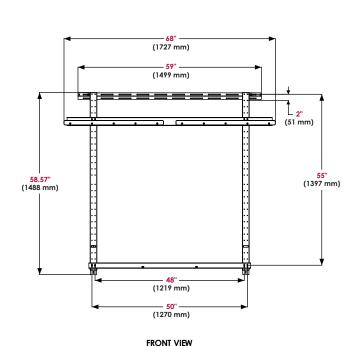
Product Specifications

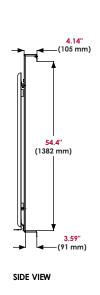
	DIMENSIONS (W x H x D)	PRODUCT WEIGHT	LOAD CAPACITY	FINISH	AVAILABLE COLORS
IWB600-WB	59.0" x 58.5" x 4.0" (1499 x 1486 x 102mm)	201b (9kg)	50lb (22kg)	Powder coat	Silver

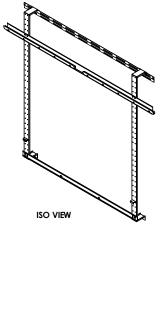
Package Specifications

	PACKAGE SIZE (W x H x D)	PACKAGE SHIP WEIGHT	PACKAGE UPC CODE	PACKAGE CONTENTS	UNITS IN PACKAGE
IWB600-WB	17.0" x 5.0" x 68.0" (432 x 127 x 1727mm)	23lb (10kg)	735029269717	Wall Bracket, Vertical Rails, Horizontal Rails and Fasteners to attach to the screen	1

All dimensions = inch (mm)







ARCHITECTS SPECIFICATIONS

The Wall Mount for SMART Boards SB685/SB690 shall be a Peerless model IWB600-WB and shall be located where indicated on the plans. The finish shall be scratch resistant silver. Assembly and installation shall be done according to instructions provided by the manufacturer.

peerless